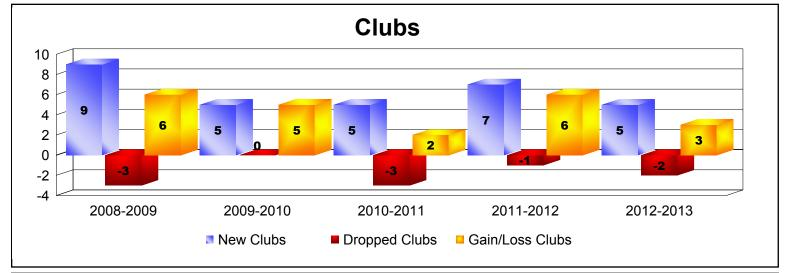
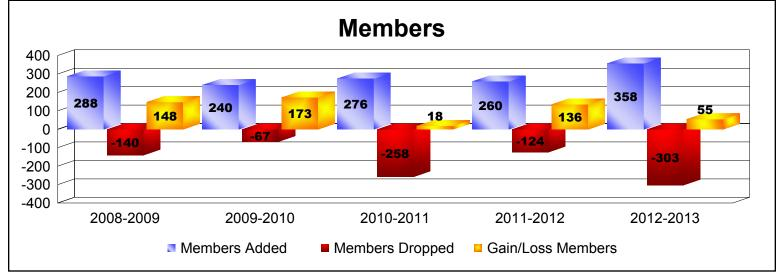
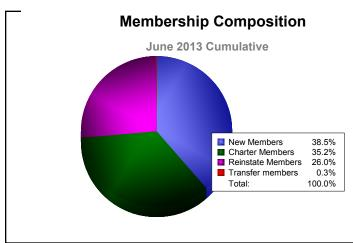
District 132

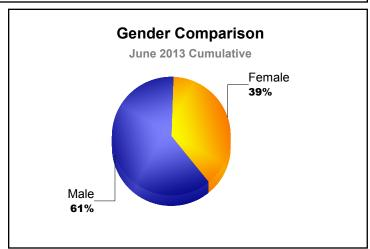
As of June 2013 Cumulative

Year	New Clubs	Dropped Clubs	Gain/ Loss Clubs	New Members	Charter Members	Reinstate Members	Transfer Members	Total Member Added	Total Members Dropped	Gain/ Loss Members
2008-2009	9	-3	6	76	210	1	1	288	-140	148
2009-2010	5	0	5	113	123	4	0	240	-67	173
2010-2011	5	-3	2	124	109	43	0	276	-258	18
2011-2012	7	-1	6	82	156	22	0	260	-124	136
2012-2013	5	-2	3	138	126	93	1	358	-303	55
Average	6	-2	4	107	145	33	0	284	-178	106









MBR0065 Page 1 of 1 9/12/2013 11:17:44AM